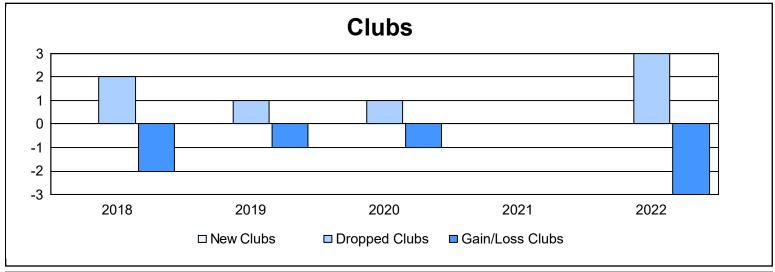
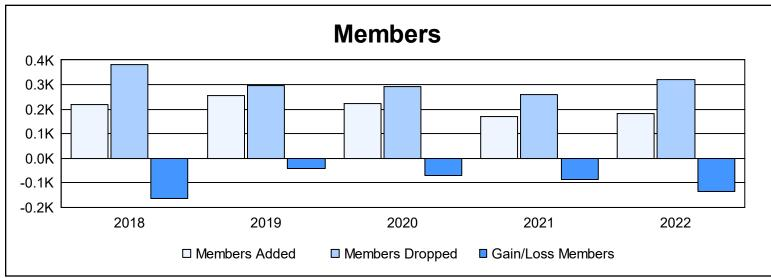
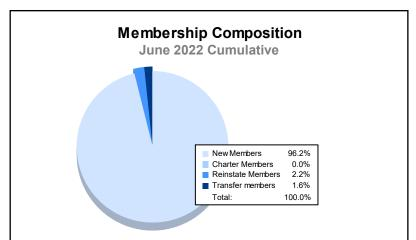
District 334 C

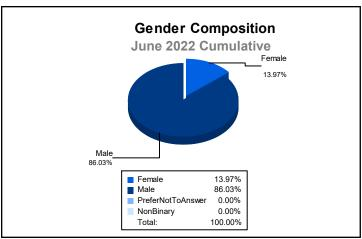
As of June 2022 Cumulative

Year	New Clubs	Dropped Clubs	Gain/ Loss Clubs	New Members	Charter Members	Reinstate Members	Transfer Members	Total Member Added	Total Members Dropped	Gain/ Loss Members
2017-2018	0	2	-2	193	0	7	17	217	380	-163
2018-2019	0	1	-1	243	0	1	11	255	296	-41
2019-2020	0	1	-1	215	0	2	4	221	291	-70
2020-2021	0	0	0	162	0	4	5	171	258	-87
2021-2022	0	3	-3	176	0	4	3	183	319	-136
Average	0	1	-1	198	0	4	8	209	309	-99









MBR0065 Page 2 of 2 9/12/2022 2:35:10PM